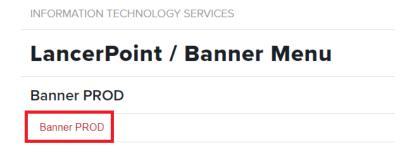
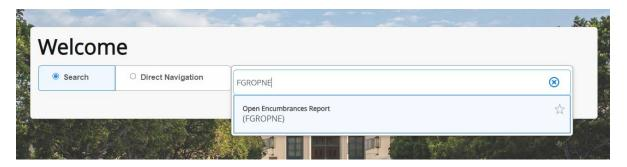


OPEN ENCUMBRANCE REPORT: FGROPNE

Log in to Banner through the PCC website:
 https://pasadena.edu/business-administrative-services/its/banner-links.php



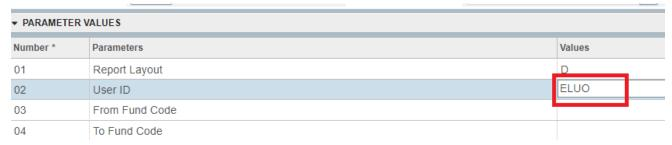
Main Dashboard → Type in code: FGROPNE



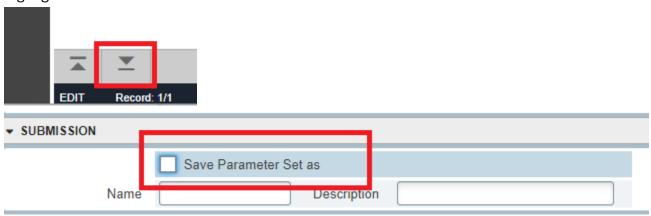
• Press **Enter** on the keyboard and it will bring you to the following page:



Click Go and it will direct you to the following page. Fill in your User ID.



 Click the **Down** arrow at the lower left corner of the page until **Save Parameter Set as** is highlighted.



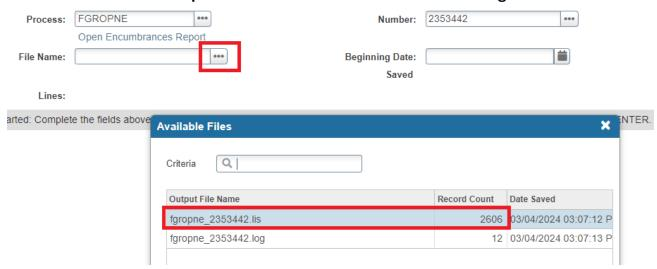
• Click **Save** at the lower right corner of the page and files will be generated.



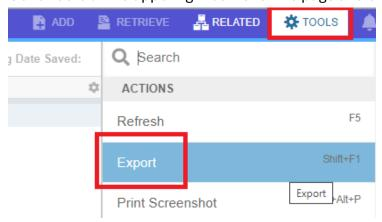
Go to Related and select Review Output



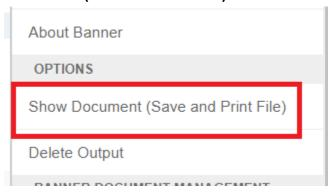
Click on the File Name ellipsis and double click the file name with a larger Record Count.



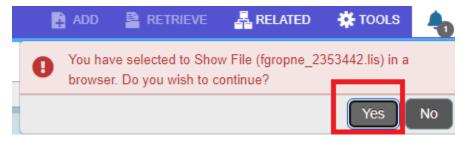
• Go to **Tools** at the upper right corner of the page and click **Export**.



- An **Excel** file will be automatically downloaded.
- To view and save as a PDF file, go to Tools at the upper right corner of the page and click Show
 Document (Save and Print File).



Click Yes.



· Right click Print and Print as Save as PDF.

